

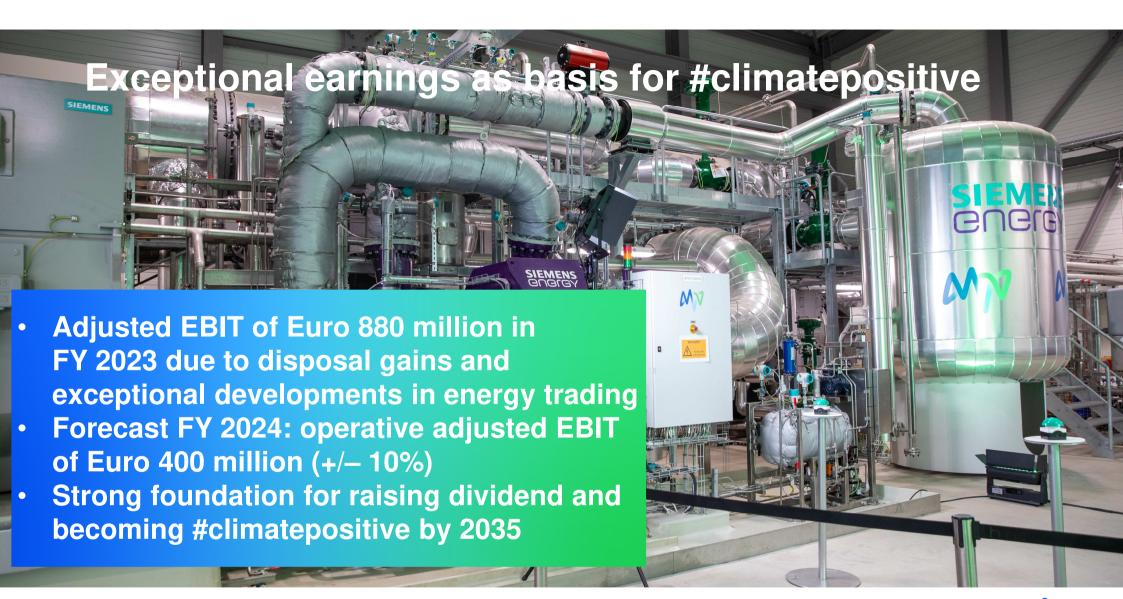
#climatepositive by 2035

Analysts' Conference 2023 Financial year

Frankfurt, 14 December 2023



We inspire with energy.





Agenda

2023 Financial year

(5 - 15)

Strategy

(16 - 27)

Outlook

(28 - 30)





Disclaimer

No offer, invitation or recommendation to purchase or sell securities of MVV Energie AG

This presentation has been prepared by MVV Energie AG for information purposes only. It does not constitute an offer, an invitation or a recommendation to purchase or sell securities of MVV Energie AG. This presentation must not be relied upon in connection with any investment decision. The securities of MVV Energie AG have not been registered under the United States of America's securities laws and may not be offered or sold in the United States of America or to U. S. persons without registration or exemption from registration in accordance with the applicable United States' securities laws.

Disclaimer

All information contained in this presentation has been established with care. However the information in this presentation has not been independently verified. We cannot guarantee its reliability or completeness. The information herein shall not be deemed as a guarantee or any such instrument in any respect. MVV Energie AG reserves the right to amend, supplement or delete any information in this presentation at any time.

In addition to the figures prepared in our Annual Reports this presentation may contain further financial performance measures. These financial performance measures should be considered in addition to, but not as a substitute for, the information prepared in our Annual Reports. Other companies may define such financial performance measures in different ways.

Future-oriented statements

This presentation may contain statements on future developments ("future-oriented statements") that are based on currently available information and the plans, estimates and forecasts of the management of MVV Energie AG. Future-oriented statements include, but are not limited to projections of revenues, income, earnings per share, dividends, statements of plans or objectives for future operations. Such future-oriented statements are also indicated by words such as "anticipate", "may", "will", "should", "intend", "expect", "estimate" and similar expressions. These future-oriented statements are subject to risks and uncertainty and cannot be controlled or accurately predicted by MVV Energie AG. A multitude of factors such as changing business or market conditions, political and legal conditions, fluctuating currency exchange rates and interest rates, prices, stronger competition and sale risks, changes in the price and availability of raw materials, risks associated with energy trading (e.g. risks of loss in the case of unexpected, extreme market price fluctuations and credit risks) can cause actual events to differ significantly from any anticipated development.

Therefore it cannot be guaranteed nor can any liability be assumed otherwise that these future-oriented statements will prove complete, correct or precise or that expected and forecast results will actually occur in the future.

MVV Energie AG neither intends to nor assumes any obligation to update these future-oriented statements



2023 Financial year





Financial key figures 2023 Financial year

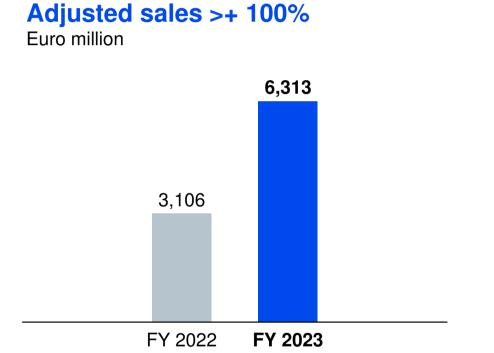
Euro million	FY 2023	FY 2022	% change
Adjusted sales excluding energy taxes	7,531	4,199	+ 79
Adjusted EBIT ¹	880	353	>+ 100
Adjusted annual net income after minority interests ¹	513	176	>+ 100
Cash flow from operating activities ²	786	357	>+ 100
ROCE (%)	33.5	16.2	>+ 100
Investments	344	335	+ 3

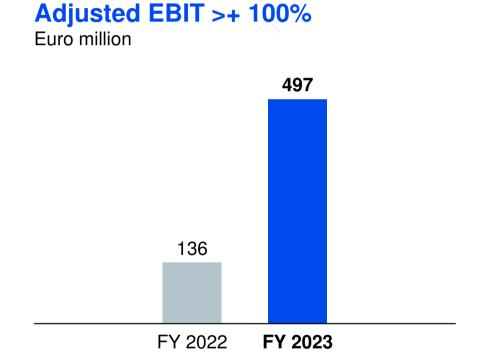


¹ Excluding non-measurement items for financial derivatives and including interest income from finance leases

² Excluding collateral deposited for counterparty default risk (margins)

Customer Solutions reporting segment 2023 Financial year







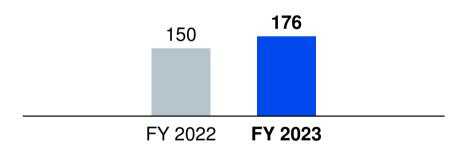
New Energies reporting segment 2023 Financial year

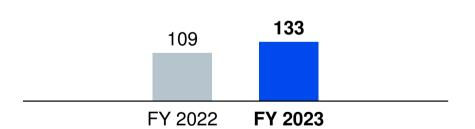
Adjusted EBIT + 17%

Euro million

Investments + 22%

Euro million







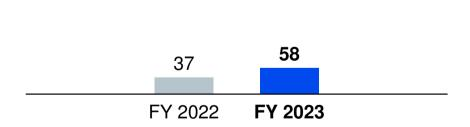
Supply Reliability reporting segment 2023 Financial year

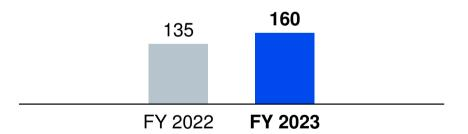
Adjusted EBIT + 57%

Euro million

Investments + 19%

Euro million







Reconciliation with adjusted EBIT 2023 Financial year

Reconciliation of EBIT to adjusted EBIT

Euro million	FY 2023	FY 2022	+/- change
EBIT as reported in income statement	1,063	35	+ 1,028
Financial derivatives measurement items	– 186	+ 315	– 501
Interest income from finance leases	3	+ 3	0
Adjusted EBIT	880	353	+ 527

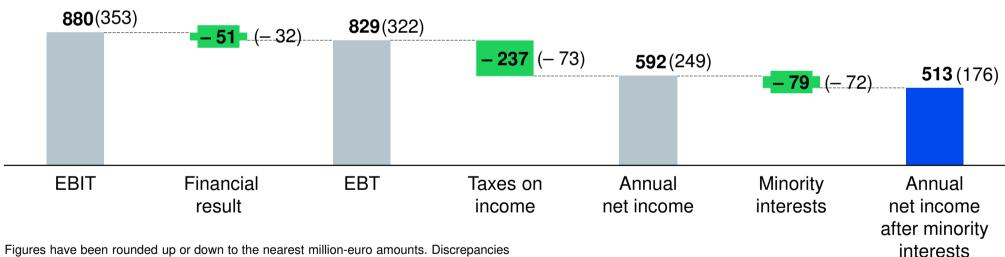


Adjusted annual net income after minority interests 2023 Financial year

Annual net income after minority interest – key figures adjusted

Euro million (previous year)

Earnings per share (Euro): 7.78 (2.67)



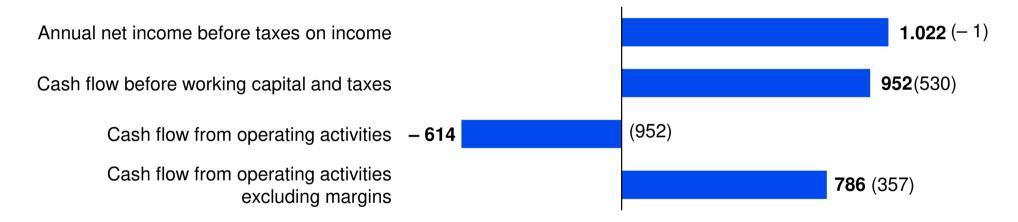
Figures have been rounded up or down to the nearest million-euro amounts. Discrepancies may therefore arise between the aggregate sums of individual items and the totals stated



Cash flow from operating activities 2023 Financial year

Development of cash flow

Euro million (previous year)

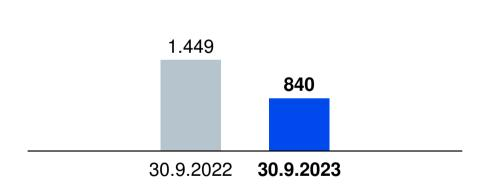




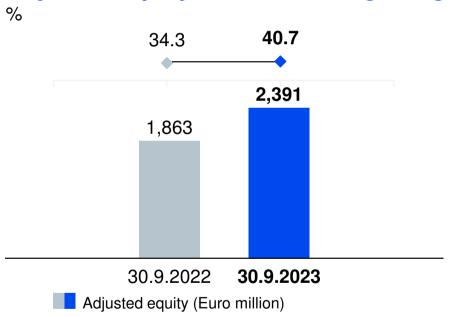
Financing2023 Financial year

Net financial debt excluding margins

Euro million



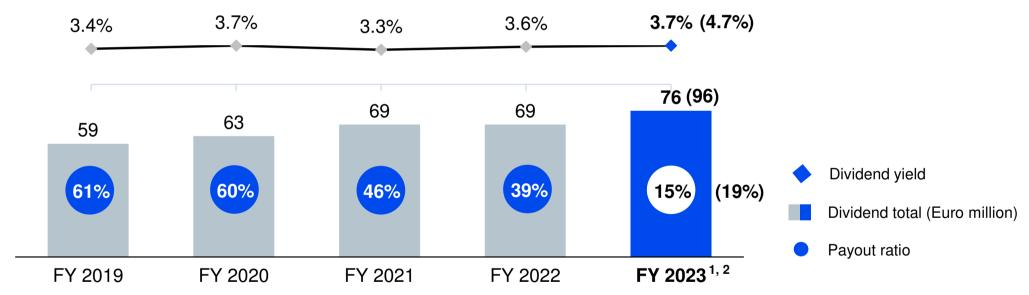
Adjusted equity-ratio excluding margins





Higher regular dividend and payment of a special dividend

Regular dividend Euro 1.15 Euro (including special dividend Euro 1.45) per share



¹ Subject to approval by Annual General Meeting on 8. März 2024



² Payout ratio based on the adjusted annual net income after minority according to IFRS

Non-financial key figures 2023 Financial year

	FY 2023	FY 2022	% change
Number of employees at 30 September (headcount)	6,390	6,556	-3
Electricity generation capacity from renewable energies ^{1, 2} (MW _e)	633	614	+ 3
Renewable energies as share of proprietary electricity generation ¹ (%)	41	32	+ 28
Green heat generation capacity 1 (MW _t)	812	861	-6
Green heat generation capacity 1, 3 (%)	46	39	+ 18
Completed development of new renewable energies plants (MW _e)	1,436	476	>+ 100
Direct CO ₂ emissions (Scope 1) ^{1, 4} (tonnes 000s)	2,684	3,649	- 26

¹ Fully consolidated companies and companies recognised at equity



² Including electricity generation capacity from wind turbines for repowering at 30 September 2023 (28 MW)/30 September 2022 (30 MW)

³ Heat from biomass, biogas and from waste plants, including RDF plants

⁴ Previous year's figure adjusted



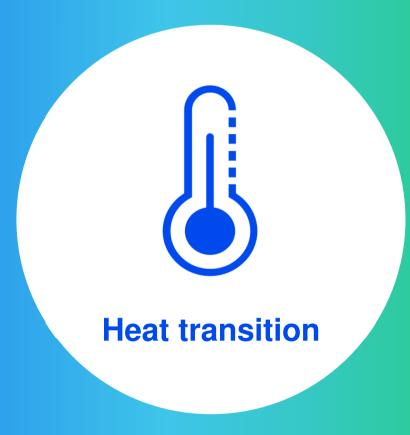


Mannheim Model





Heat transition



- We will convert district heat in Mannheim and the region and in Offenbach to 100 % green solutions by 2030 and in Kiel and thus Group-wide by 2035.
- We are expanding our range of decentralised heat solutions.
- We will provide all households in our grid regions with decarbonisation products and services to enable them to implement their own green heat solutions.



Heat transition

ExampleRiver heat pump

- One of Europe's largest river heat pumps
- Supplies green heat to around 3,500 households
- Savings of around 10,000 tonnes of CO₂ a year





Electricity transition



- We will triple our renewables-based electricity generation compared with 2022 to around 2,000 MW by 2030.
- We will convert our remaining fossil-based generation to green energy by 2035.
- We will increasingly take over domestic wind and solar projects from the project development business into our own portfolio.



Electricity transition

ExampleSeckach Solar Farm

- MVV's first hybrid solar farm
- Solar system (9.8 MW) with battery storage (3.6 MW)
- More than 11 GWh of green electricity a year
- Electricity supply for around 3,200 households





Customer solutions



- We act as a competent partner and provide our customers with products and services for their own energy transitions.
- By 2035, we will supply 100 % renewable energies to our customers.



Customer solutions

ExampleSteam generation plant for OFI

- Climate-friendly production of process steam from cocoa husks
- Savings of around
 8,000 tonnes of CO₂ a year





MVV's climate protection targets Internationally recognised and certified

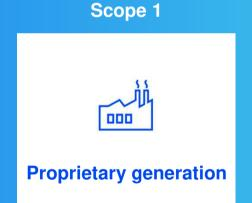






Net zero by 2035 Interim step on way to #climatepositive

We will reduce our overall CO₂ footprint to net zero by 2035.





Scope 2







Example MVV's first #climatepositive plant

- #climatepositive bio-waste anaerobic digestion plant in Dresden
- Permanent storage of liquefied CO₂ in demolition concrete





Largest growth programme in MVV's history



billion Euros We will channel a total of Euro 7 billion into our green

We will channel a total of around Euro 7 billion into our green growth in the years ahead.



Outlook





Forecast for 2024 financial year Operating adjusted EBIT¹ and investments

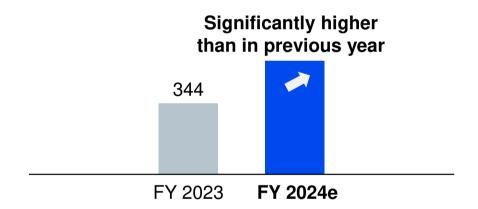


Euro million



Investments

Euro million



1 Excluding disposal gains

... depending in particular on: weather and wind conditions, wholesale prices on energy markets, waste and biomass prices, procurement costs for fuel and CO2 emission rights, plant availability, development in the market climate and competition, volatility in renewable energies project development business, the further development in conditions on the energy markets, as well as on these factors, together with the consequences of the geopolitical situation, not restricting the availability of commodities or impairing supply chain integrity

Financial calendar

14 December 2023 Annual Report 2023 Financial Year

14 December 2023 Annual Results Press Conference and Analysts' Conference 2023 Financial Year

14 February 2024 3M Quarterly Statement 2024 Financial Year

8 March 2024 Annual General Meeting

15 May2024 H1 Interim Report 2024 Financial Year

15 August 2024 9M Quarterly Statement 2024 Financial Year

12 December 2024 Annual Report 2024 Financial Year

12 December 2024 Annual Results Press Conference and Analysts' Conference 2024 Financial Year

The dates of conference calls to be held with analysts during the financial year will be announced in good time.





Contact:
Marc Speicher
Provisional Head of Department
Finance and Investor Relations
T +49 621 290 31 88
m.speicher@mvv.de
www.mvv.de/investoren

Jointly committed in the Rhine-Neckar metropolitan region